

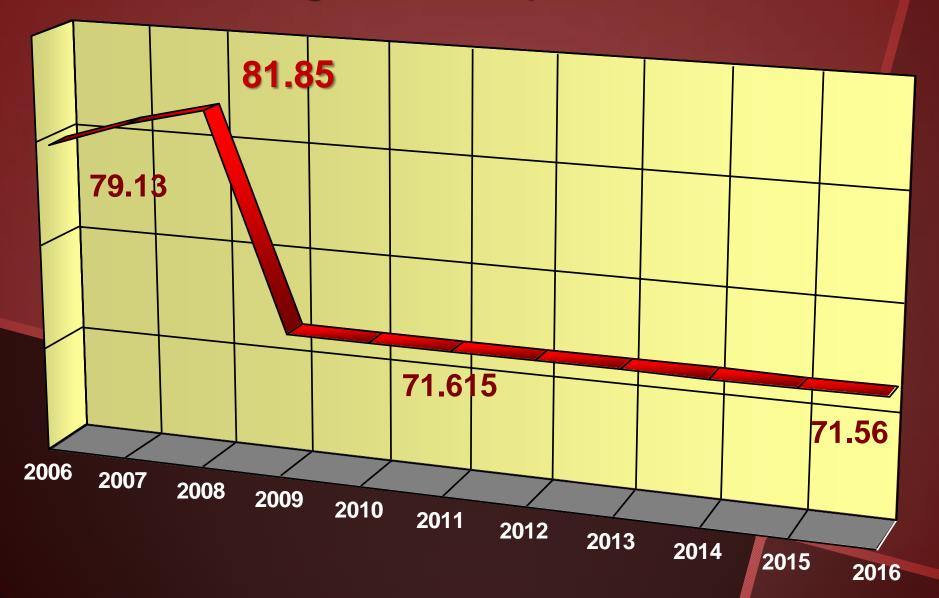
NO MELLAGUCE THERESE

from GC Board of Supervisors

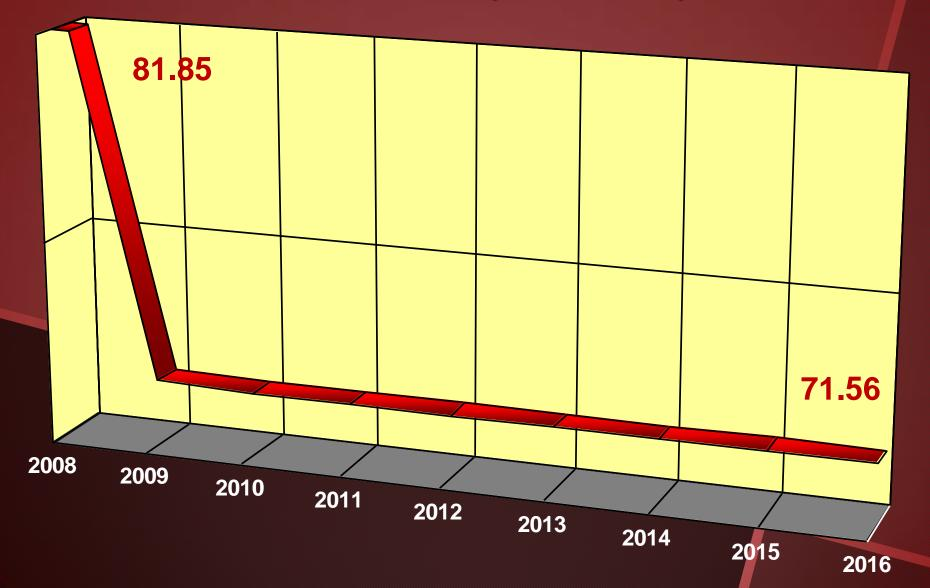
Bd. of Supervisors millage will remain at 71.56 mills

This is the 8th straight year the Board has maintained the tax cuts from 2008.

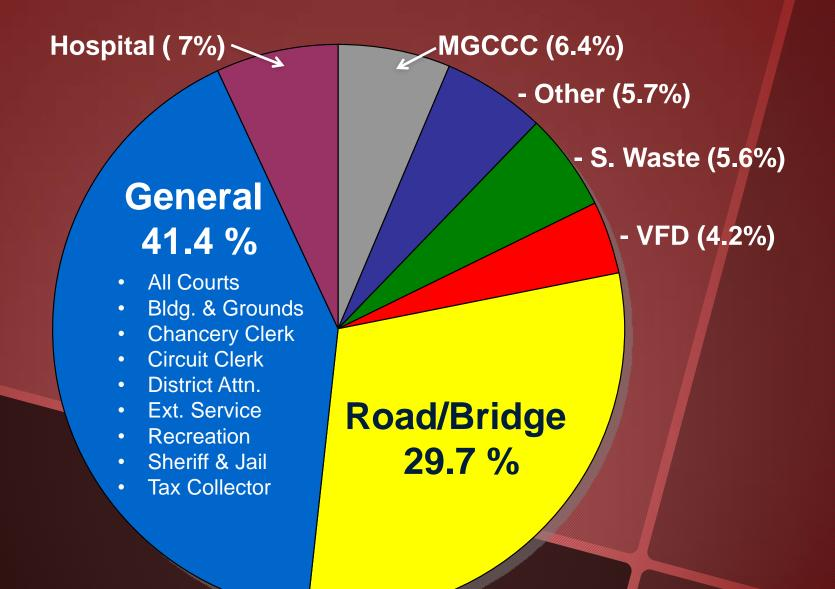
Board Millage Millage rate over past decade



Board Millage Zoom in view (2008-2015)



71.56 Mill Breakdown



71.56 Mill Breakdown

	<u>2013</u>	<u>2014</u>	<u>2015</u>	<u>2016</u>
Pat Harrison	0.87	0.87	0.87	0.87
Mandatory	1.00	1.00	1.00	1.00
Library	1.00	1.00	1.00	1.00
Reappraisal	1.21	1.20	1.20	1.22
VFD	3.00	3.00	3.00	3.00
Solid Waste	4.00	4.00	4.00	4.00
Comm. College	4.64	4.61	4.61	4.61
Hospital Bond	5.00	5.00	5.00	5.00
Road/Bridge	21.25	21.25	21.25	21.25
General	<u>29.59</u>	<u>29.63</u>	<u>29.63</u>	<u>29.61</u>
Total	71.56	71.56	71.56	71.56

Road & Bridge millage dropped 25.55 mills to 21.25 mills over the past decade





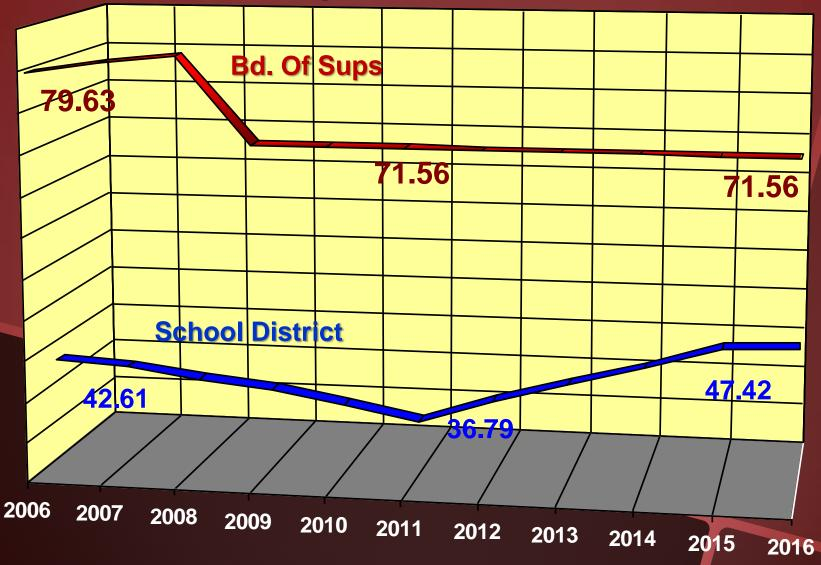




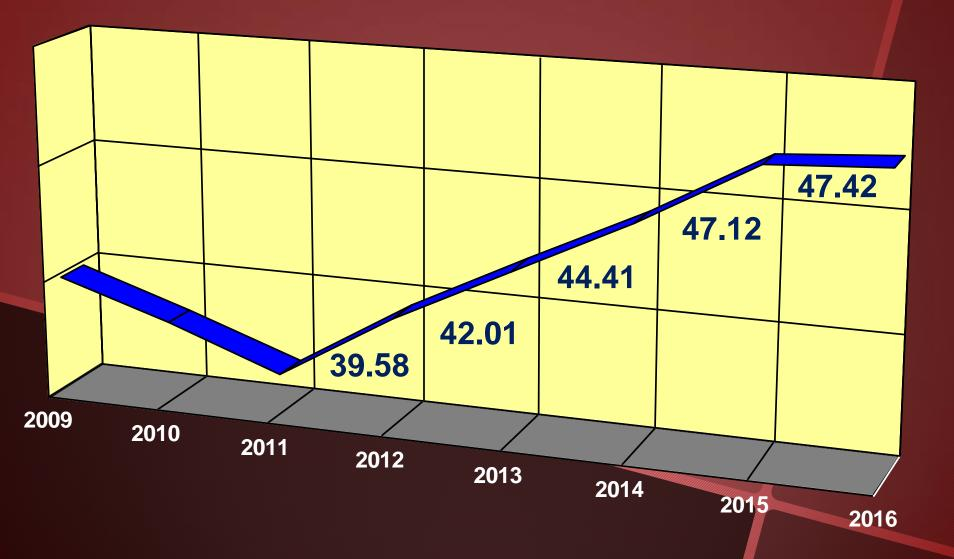
County-wide taxes are set by the:

GC Board of Supervisors and the GC School District

118.98 Millage Breakdown Bd. of Sups and School District



School District Millage Zoom in view (2009-2016)



118.98 Millage Breakdown

Hospital (4.2%) ______ MGCCC (3.9%) ______ Other (3.4%)

- VFD/Solid Waste (5.9%)

School Dist. 39.9%

Road/Bridge 17.8%

General Budget 24.9% Questions and
Commenses of the public are welcome